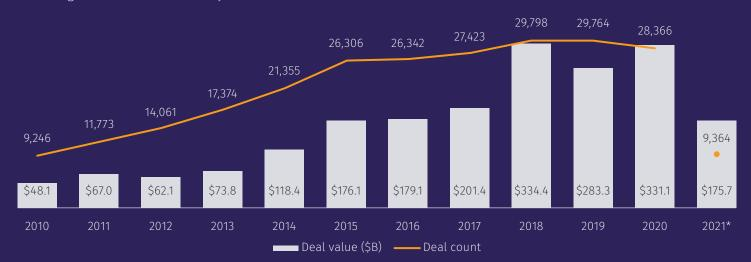
A decade of private markets dealmaking

VC & PE-growth investment activity



Source: PitchBook | Geography: Global *As of April 27, 2021



\$145B

Sum generated globally by investment into VC-backed companies through April 27 across 2,025 rounds



45%

Share of deal count for North America in 2020, with Asia and Europe maintaining their growing share of overall VC activity despite pandemic



\$100M

Global median VC-backed exit size in 2020, a record representing a 25% increase over results for 2019



38.8%

YoY increase of the median VC-backed public listing to \$399.5 million, thanks to supportive equity markets and the rise of SPACs worldwide



\$67.6B

Size of Uber's public debut in 2019, the largest exit for a USbased, VC-backed company since the start of 2010



93

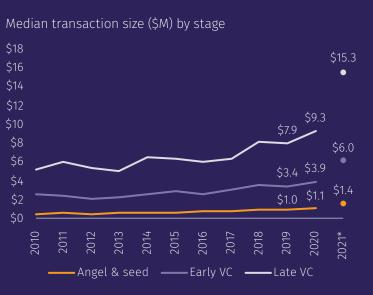
The number of buyouts completed by Vista Equity Partners, the most prolific PE acquirer of VC-backed companies since the start of 2010




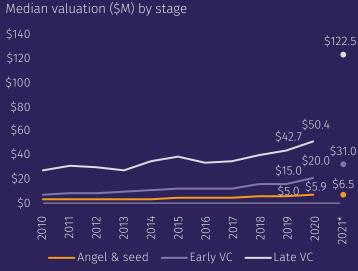


"The private markets—driven in particular by the increasing institutionalization of venture capital—has altered forever how investors of all stripes approach every market they've ever diligenced."

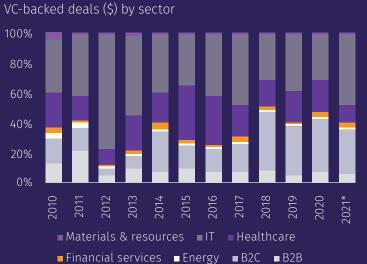
PETER BRAVERMAN, VP GLOBAL VENUE SALES



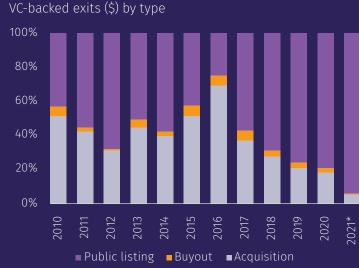




Source: PitchBook | Geography: Global *As of April 27, 2021



Source: PitchBook | Geography: Global *As of April 27, 2021



Source: PitchBook | Geography: Global *As of April 27, 2021