

IPO & PUBLIC LISTING REPORT

JUNE 2022

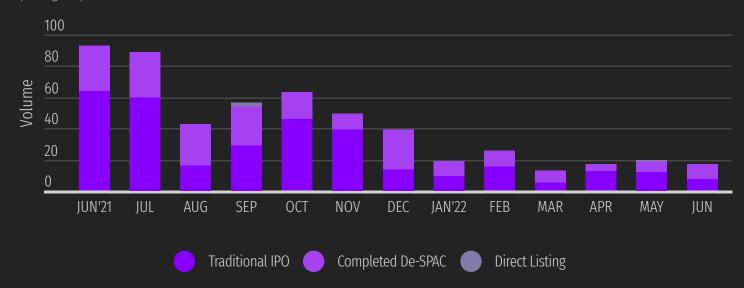


June

Congratulations to the 8 issuers in June who made their public debut via an IPO raising approximately \$259 million* and the 9 companies who made their public debut via a SPAC merger with a total enterprise value of approximately \$38 billion. Special congratulations to our clients, Alvotech, Grove Collaborative, Polestar, Senti Biosciences, Symbotic, and Heart Test Laboratories.

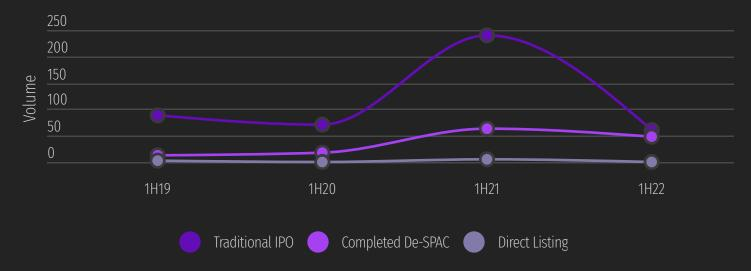
Public Debuts

Operating Companies



Public Debuts

Operating Companies





66

Market volatility kept companies on the sidelines in the first half of 2022. Expectations for the second half of 2022 are slightly more optimistic with plenty of well-known names sitting on the sidelines as companies look for the market to find its footing and the IPO window to open."

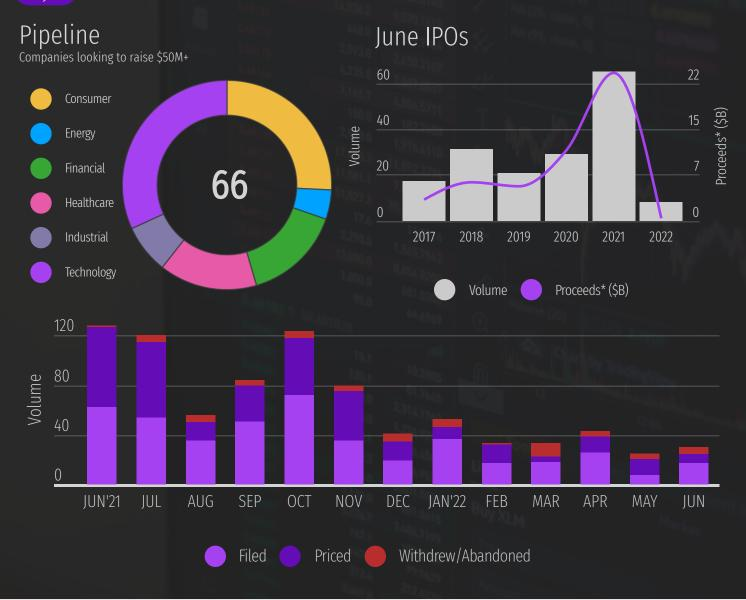
Craig Clay, President, Donnelley Financial Solutions



Traditional IPOs

Only one offering in June raised over \$100 million. Ivanhoe Electric, developer and operator of US copper, gold and metal mining projects, raised \$169 million by offering 14.4 million shares at \$11.75 each. On July 5th, Ivanhoe Electric opened trading at \$9.50.

There were 17 new IPO filings in June with 50% from the healthcare sector and all of them looking to raise ≤\$50 million. Four companies withdrew their IPO registration withdrew in June bringing the total number of withdrawals for the first half of the year to 31. The pipeline for offerings looking to raise \$50 million or more now sits at approximately 65 not including companies who have filed confidentially. Profitability is expected to be a prerequisite for IPOs in the second half of the year.





Traditional IPOs

50% of June's offerings were for foreign issuers all raising under \$25 million. This brings the total number of foreign issuers for the year to 17 raising a combined total of only \$292 million*.

50% Foreign Issuers

June IPOs

Sector	Date	Issuer	Location	Company Counsel	Underwriters	Share/Unit	Current trading+	Deal Size*
	6/27/22	Ivanhoe Electric	CAN	Reed Smith	BMO Capital Markets, Jefferies	\$11.75	\$9.50	\$169M
	6/1/22	Zhong Yang Financial Group Limited	HKG	Ortoli Rosenstadt	Univest Securities, Valuable Capital	\$5.00	\$31.81	\$25M
	6/22/22	Golden Sun Education Group Ltd	CHN	Hunter Taubman	Network 1	\$4.00	\$16.34	\$18M
	6/7/22	Phoenix Motor	CA	Loeb & Loeb LLP	Prime Number Capital	\$7.50	\$4.55	\$16M
	6/15/22	Lytus Technologies Holdings	IND	Pryor Cashman	Spartan Capital, Pacific Century Securities	\$4.75	\$5.69	\$12M
	6/3/22	SaverOne	ISR	McDermott Will	ThinkEquity	\$4.13	\$2.23	\$9M
ලා	6/15/22	Heart Test Laboratories (HeartSciences)	TX	Jackson Walker	The Benchmark Company	\$4.25	\$1.74	\$6M
	6/15/22	Connexa Sports Technologies	MD	Lucosky Brookman LLP	Northland Securities, Spartan Capital Securities	\$4.00	\$1.56	\$4M

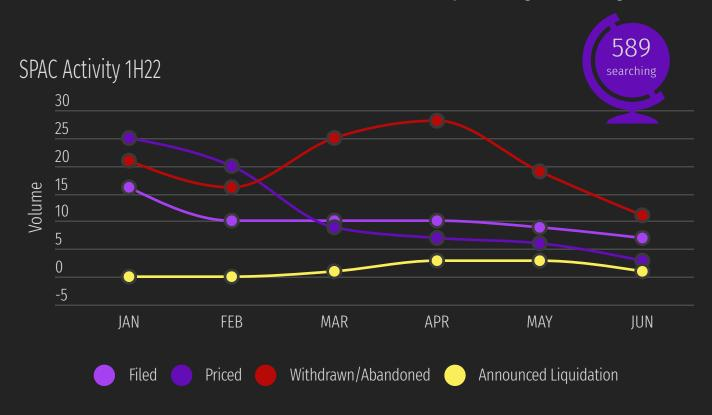
⁺open trading date used 7.5.22



^{*}Excludes over-allotment if exercised

SPACs

Seven SPACs publicly filed for an IPO in June bringing the total number of SPACs in the pipeline to 141. Eleven SPACs withdrew or abandoned in June bringing the total for the quarter to 58. Three SPACs went public raising close to \$360 million* with the average offering size \$120 million*. One SPAC, GO Acquisition, announced liquidation ahead of its deadline of August 7, 2022 to complete a merger. The SPAC could have sought additional time from investors but did not feel it was in the best interest of shareholders. A total of 589 SPACs are currently searching for their target.



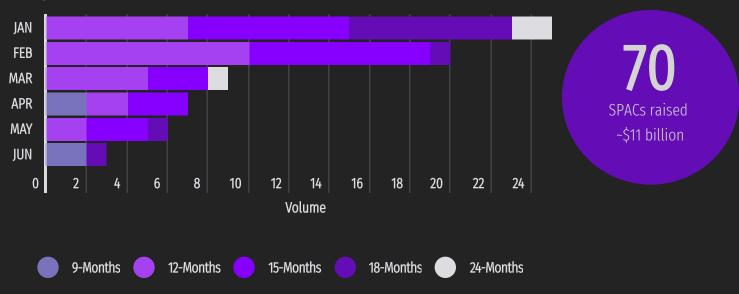
June IPOs

Date	Issuer	Loc	Sponsor	Sector Focus	SPAC Counsel	IB	Deal Size*	Completion Deadline (Months)	Auto Extension Allowed
6/24/22	SK Growth	NY	SK Hynix	General, Global	Kirkland & Ellis	Deutsche Bank	\$200M	18	\mathbf{Z}
6/16/22	Feutune Light Acquisition		Wui Kam USA, US Tiger Securities	General, Global	Robinson & Cole	US Tiger Securities	\$85M		lacksquare
6/10/22	Acri Capital Acquisition	TX	Joy Hua	General, Global	Robinson & Cole	EF Hutton	\$75M	9	∀



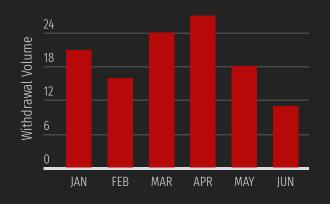
SPAC IPO Breakdown 1H22

by merger completion deadline



SPAC Withdrawals

120 SPACs have withdrawn or were declared abandoned by the SEC in the 1H22. Over 50 SPACs that filed in the 1H21 have yet to price and could withdraw in the second half of the year.



June

Issuer	Proposed Offering	Filed Date	RW/Abandoned Date	
Spartan Acquisition IV	\$460M	3/24/21	6/30/22	
Resources Acquistion	\$150M	2/5/22	6/30/22	
Switchback III	\$275M	2/26/21	6/29/22	
Lamar Partnering Corporation	\$300M	4/6/21	6/21/22	
Lionheart IV Corp	\$250M	3/19/21	6/21/22	
Peridot Acquisition III	\$100M	7/14/21	6/17/22	
Trinity Acquisition	\$250M	3/10/21	6/17/22	
Black Dragon Acquisition I	\$250M	4/5/21	6/13/22	
Freestone Acquisition	\$200M	5/14/21	6/10/22	
BharCap Acquisition	\$250M	3/15/21	6/1/22	
Mindset Growth Opportunities I	\$175M	12/16/21	6/1/22	

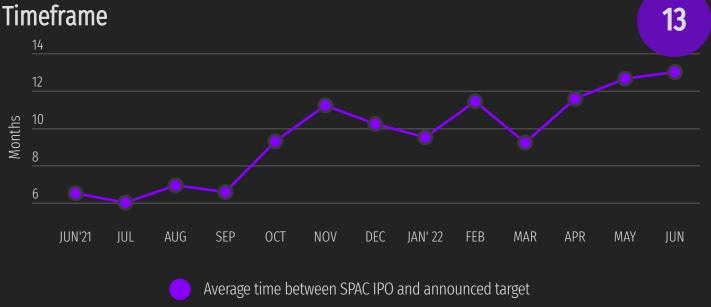


De-SPACs

June had 10 SPACs announce their business combination with a combined enterprise value of over \$6.6 billion. This brings the total number of mergers announced for the quarter to 42. The largest announced merger for the month/quarter was Goldenstone Acquisition's agreement to merge with Roxe for an enterprise value of \$3.6 billion. Eight SPACs terminated their agreement in June bringing the total for the quarter to 13. There are 118 SPACs who have announced their merger but have yet to close with some facing imminent deadlines.

Announced & Terminated Business Combinations

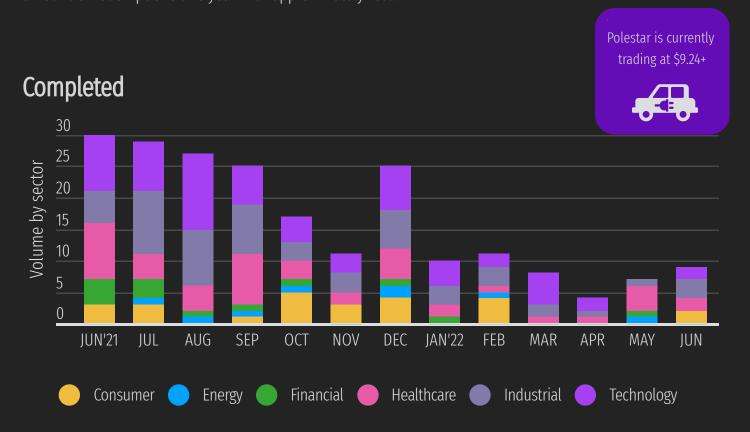


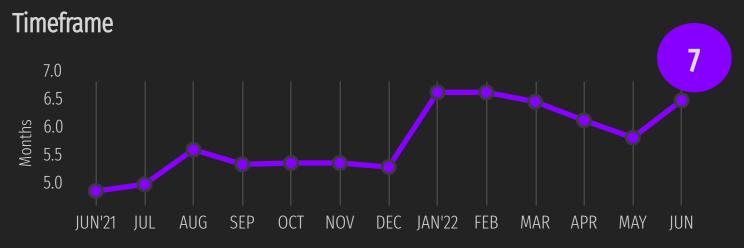




De-SPACs

Nine SPACs completed their business combination in June with a total enterprise value of ~ \$38 billion. This brings the total count for the year to 49. The largest SPAC merger for June was Gores Guggenheim's merger with Polestar at an enterprise value of ~\$20 billion. The SPAC had the least amount of redemptions this year with approximately 25%.





Average time between announced target and completed business combination



Completed De-SPACs

9 business combinations completed in June bringing the total for 1H22 to 49. 29% of the target companies are based in California and 33% overall are from the technology sector.

49
Closed Business
Combinations

June

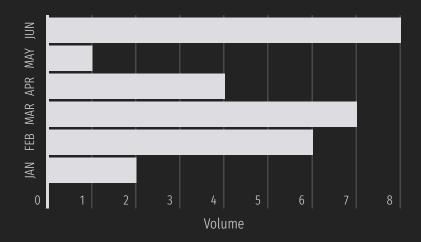
Sector	Date	SPAC	Issuer	Location	New Ticker	Current Trading+
\$ #	6/29/22	Agrico Acquisition	Kalera	NOR	KAL	\$3.20
	6/24/22	Gores Guggenheim	Polestar	СНЕ	PSNY	\$9.24
ු	6/15/22	Oaktree Acquisition II	Alvotech	ISL	ALVO	\$9.74
	6/14/22	Tuatara Capital Acquisition	SpringBig	FL	SBIG	\$1.83
\$ #	6/10/22	Globis Acquisition	Forafric	MAR	AFRI	\$8.31
	6/9/22	Dynamics Special Purpose	Senti Biosciences	CA	SNTI	\$1.93
	6/7/22	SVF Investment 3	Symbotic	MA	SYM	\$11.75
	6/22/22	EJF Acquisition	Pagaya Technologies	NY	PGY	\$4.09
	6/16/22	Virgin Group Acquisition II	Grove Collaborative	CA	GROV	\$4.19

⁺open trading date used 7.5.22



Terminated SPAC Mergers

28 business combinations terminated in 1H22 with 38% from the technology sector. June recorded the largest number with 8 terminations.



June Terminations

Date	SPAC	Target	Sector	Reason	Liquidating
6/30/22	North Atlantic Acquisition	Telesign	Technology	Market Conditions	No
6/30/22	FinTech Acquisition V	eToro	Financial	Unable to meet closing criteria	No
6/30/22	Isleworth Healthcare Acquisition	Cytovia Therapeutics	Healthcare	Market Conditions	No
6/16/22	Sports Ventures Acquisition	DNEG	Industrial	Market Conditions	No
6/13/22	Biotech Acquisition	Blade Therapeutics	Healthcare	Market Conditions	No
6/9/22	Silver Spike Acquisition II	Eleusis	Healthcare	Market Conditions	No
6/1/22	Magnum Opus Acquisition Ltd	Forbes	Consumer	Undisclosed	No
6/1/22	RedBall Acquisition	Seat Geek	Technology	Market Conditions	No

allotment proceeds if exercised. YTD is through 6/30/22. All data and information provided in the IPO & Public Listing Report is obtained from third party sources and is for informational purposes only.

DFIN makes no representations as to accuracy, completeness, currentness, suitability or validity of any information contained in the Report and will not be liable for any (a) errors, omissions or delays in this information or (b) losses, injuries or damages arising from its distribution or use. All information is provided on an as-is basis.



2022 Legal League Table Top 25 by total count

Issuer/Target Counsel	Traditional IPOs >\$50M	SPAC IPO	De-SPAC SPAC Counsel	De-SPAC Target Counsel	Total Count
Loeb & Loeb	-	11	4	1	16
Kirkland & Ellis	-	1	7	3	11
Latham & Watkins	1	1	3	5	10
Ellenoff Grossman	-	6	3	1	10
Cooley	2	-	1	6	9
Skadden Arps	-	2	2	5	9
White & Case	-	4	4	1	9
Weil Gotshal	1	1	4	2	8
Davis Polk	2	2	3	-	7
Goodwin Procter	3	-	-	3	6
Wilson Sonsini	1	-	-	3	4
Gibson Dunn	1	1	1	1	4
Sidley Austin	-	2	1	1	4
Winston & Strawn	-	2	1	1	4
Paul Weiss	-	3	1	-	4
Vinson & Elkins	1	-	3	-	4
DLA Piper	-	-	1	2	3
Greenberg Traurig	-	1	1	1	3
Nelson Mullins	-	3	-	-	3
Paul Hastings	-	1	2	-	3
Reed Smith	1	2	-	-	3
Robinson & Cole	-	3	-	-	3
Orrick	_	1	-	1	2
Becker & Poliakoff	-	2	-	-	2
Dentons	1	1	-	-	2



When it comes to end-to-end financial software solutions, leading companies across the globe choose one partner for an all-in-one platform with advanced, innovative tools. They choose DFIN.



Venue

Virtual Data Room

Get deals done at any stage of your business lifecycle - and keep business transactions intuitive, fast and secure - with Venue, the award-winning, Al-powered virtual data room.



Active Disclosure

Financial and SEC Reporting Tool

Regulatory reporting just got simpler with collaborative, cloud-based filings from ActiveDisclosure. A full set of tools for secure, fast and effective reporting - so your teams can move on to other tasks.



Data Protect

Optimize data privacy and security, efficiently.

Purpose-built data security and privacy software. Significantly mitigate risk by automating the finding and securing of sensitive information. Our proprietary software can be used across a range of departments and job functions within your organization to help locate, secure, & control data.



eBrevia

AI Contract Analytics

From due diligence to contract management and much more, identify key provisions and data points 30-90% faster, with fewer errors, when you automate the contract review process with industry-leading, Al-powered contract analytics.



Proxy

For Public Companies

Give your investors an enhanced experience. From proxy to design to virtual annual meetings - we have every angle covered.

