

IPO & PUBLIC LISTING REPORT

Q4 2022



Public Debuts

Operating Companies

Congratulations to the **13** operating companies in **Q4** who made their public debut via an IPO raising approximately **\$1.3 billion** and the **27** companies who made their public debut via a SPAC merger. Special congratulations to our clients: **Selina Hospitality, Granite Ridge, SeaStar Medical, NewAmsterdam Pharma, MariaDB, Lanvin Group, Getaround, Peak Bio, Coya Therapeutics,** and **Acrivon Therapeutics.**





66

Enthusiastically we close the door on 2022; a year filled with SPAC liquidations and withdrawals, merger terminations, and very few IPOs. We expect the IPO window to open in 2023 with high-quality growth companies bringing much needed inspiration to the capital markets."

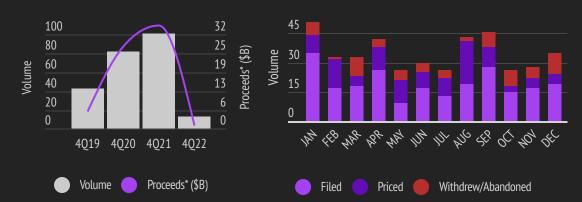
Craig Clay President of Global Capital Markets, DFIN



Traditional IPOs

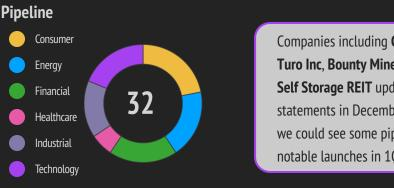
04 IPOs

There were only two offerings in Q4 that **raised** over \$100 million including Intel's self-driving vehicle technology business and the third largest offering in 2022, **Mobileye Global**. The remaining 11 offerings were **micro/nano-caps** and **up-lists** raising a combined total of approximately \$217 million. Only **16** operating companies raised over \$100 million in their IPO in 2022 compared to 278 in 2021.



2022 IPO Activity

Five companies looking to raise over \$100 million publicly filed in Q4 including Vietnam-based **VinFast Auto,** who could bring a \$1B+ offering to market in early 2023. This brings the total number of companies in the pipeline looking to raise \geq \$100 million to 32. Twenty-five companies withdrew their IPO registration in Q4 including 17 companies who had a \$100M+ placeholder.



Companies including **Clairos International**, **Turo Inc, Bounty Minerals**, and **Smartstop Self Storage REIT** updated their registration statements in December, which could mean we could see some pipeline movement and notable launches in 1Q23.



Traditional IPOs

Three companies from Q4 are **trading above** their list price including the largest offering **Mobileye**, who is trading 55.8% above list.

Sector	Date	lssuer	Location	Company Counsel	Underwriters	Share/Unit	Current trading+	IPO Value*
ļļ	10/25/22	Mobileye Global	ISR	Skadden Arps	Goldman Sachs, Morgan Stanley	\$ 21	\$32.73	\$861M
	10/20/22	Prime Medicine	MA	Goodwin Procter	JP Morgan	\$ 17	\$17.65	\$175M
	11/14/22	Acrivon Therapeutics	MA	Cooley	Morgan Stanley, Jefferies, Cowen, Piper Sandler	\$12.50	\$11.79	\$94M
Å	11/10/22	Atour Lifestyle Holdings Ltd	CHN	Davis Polk	BofA Securities	\$11	\$19.89	\$52M
	12/29/22	Coya Therapeutics	TX	Lowenstein	Chardan Capital Markets, Newbridge Securities	\$5	\$4.85	\$15M
ļļ	11/09/22	Snail	CA	Davis Polk	Tiger Brokers, EF Hutton	\$5	\$1.33	\$15M
	12/14/22	Erayak Power Solution Group	CHN	Ortoli Rosenstadt	Prime Number Capital	\$4	\$2.15	\$12M
	12/06/22	Adamas One	AZ	Greenberg Traurig	Alexander Capital	\$4.50	\$2.75	\$11M
ļ	12/08/22	KWESST Micro Systems	CAN	Dorsey & Whitney	ThinkEquity LLC	\$4.13	\$2.51	\$10M
	11/16/22	Clearmind Medicine	BC	McDermott Will	Aegis Capital	\$6.50	\$3.13	\$8M
	12/20/22	Lipella Pharmaceuticals	PA	Sullivan & Worcester	Spartan Capital Securities	\$5.75	\$3.10	\$7M
ļ	11/09/22	ASP Isotopes	FL	DLA Piper	Revere Securities	\$4	\$1.60	\$5M
ů	10/12/22	Castellum	MD	Lucosky Brookman	EF Hutton	\$2	\$1.26	\$3M

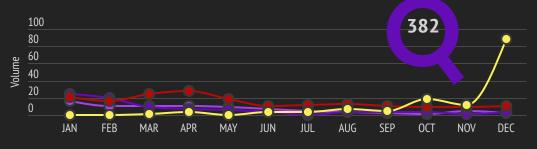
+open trading 1.4.23

* excludes overallotment if exercised



SPAC IPOs

Eight SPACs publicly **filed** for an IPO in Q4 while **29** SPACs **withdrew** or **abandoned**, bringing the total number of SPACs in the **pipeline** to **78**. A total of **8** SPACs priced in the quarter bringing the total for 2022 to **86** SPACs raising approximately \$12 billion. This is in line with what we saw in 2019 in terms of total raised by 59 SPACs. As expected, liquidations hit an all-time high with **88** liquidations in December alone. This brings the total number of SPACs **searching** for a target down to **382** with approximately **\$87 billion*** in trust.



Withdrawn/Abandoned

Liquidated

0		
U	14	ŀ.

Filed

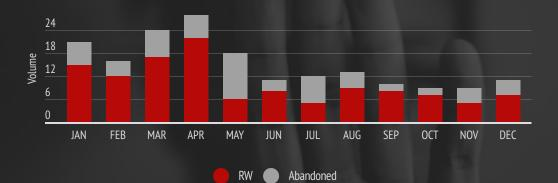
Priced

DateIssuerLocSector FocusSPAC ConnselIBIPO Value*Completion Deadline (Months)Auto Extension Allowed10/13/22Spring Valley Acquisition IITXSustainable, GlobalKirkland & EllisCitigroup\$200M15<12/21/22Morizon Space Acquisition INYEmerging Growth, GlobalSichenzia RossNetwork 1 Financial\$60M9<10/14/22Hudson Acquisition INYTechnology, GlobalSichenzia RossChardan Captial Markets\$60M9<10/14/22FenX Keane AcquisitionNYTechnology, GlobalSichenzia RossChardan Captial Markets\$60M9<10/14/22RenX Keane AcquisitionCHNAsia, GlobalEllenoff GrossmanLucosky Brookman\$60M9<12/20/22AlphaVest AcquisitionNYGeneral, AsiaWinston StrawnEarlyBirdCapital\$60M9<12/30/22AlphaTime AcquisitionNYChinaWinston StrawnChardan Captial Markets\$60M9<	<u>~ '</u>								
10/13/22 Acquisition II TX Sustainable, Global Ellis Citigroup \$200M 15 Image: Citigroup 12/21/22 Horizon Space Acquisition I NY Emerging Growth, Global Sichenzia Ross Network 1 Financial \$60M 9 Image: Citigroup 10/14/22 Hudson Acquisition I NY Technology, Global Sichenzia Ross Chardan Captial Markets \$60M 9 Image: Citigroup 10/14/22 Hudson Acquisition I NY Technology, Global Sichenzia Ross Chardan Captial Markets \$60M 9 Image: Citigroup 10/14/22 TenX Keane Acquisition CHN Asia, Global Ellenoff Grossman Lucosky Brookman \$60M 9 Image: Citigroup 12/20/22 AlphaVest Acquisition NY General, Asia Winston Strawn EarlyBirdCapital \$60M 12 Image: Citigroup Image: Citigroup 12/20/22 AlphaTime NY Citigroup Winston Chardan Captial \$60M 12 Image: Citigroup	Date	lssuer	Loc	Sector Focus		IB		Deadline	Extension
12/21/22 Acquisition I NY Global Sichenzia Ross Network 1 Financial \$60M 9 Image: Sichenzia Ross 10/14/22 Hudson Acquisition I NY Technology, Global Sichenzia Ross Chardan Captial Markets \$60M 9 Image: Sichenzia Ross 10/14/22 TenX Keane Acquisition CHN Asia, Global Ellenoff Grossman Lucosky Brookman \$60M 9 Image: Sichenzia Ross 12/20/22 AlphaVest Acquisition NY General, Asia Winston Strawn EarlyBirdCapital \$60M 12 Image: Sichenzia Ross 12/20/22 AlphaTime NY General, Asia Winston Chardan Captial \$60M 12 Image: Sichenzia Ross Image: Sichenzia Ross Sichenz	10/13/22		TX	Sustainable, Global		Citigroup	\$200M	15	✓
10/14/22 Hudson Acquisition 1 NY Tecnnology, Global Sichenzia Koss Markets S60M 9 10/14/22 TenX Keane Acquisition CHN Asia, Global Ellenoff Grossman Lucosky Brookman \$60M 9 12/20/22 AlphaVest Acquisition NY General, Asia Winston Strawn EarlyBirdCapital \$60M 12 12/20/23 AlphaTime NY China Winston Chardan Capital \$60M 9	12/21/22				Sichenzia Ross	Network 1 Financial	\$60M		✓
10/14/22 Acquisition CHN Asia, Global Grossman Lucosky Brookman \$60M 9 12/20/22 AlphaVest Acquisition NY General, Asia Winston Strawn EarlyBirdCapital \$60M 12 12/20/23 AlphaTime NY General, Asia Winston Chardan Capital \$60M 12	10/14/22	Hudson Acquisition I	NY	Technology, Global	Sichenzia Ross		\$60M	9	<
12/20/22 Acquisition NY General, Asia Strawn EarlyBirdCapital \$60M 12 12/20/22 AlphaTime NY China Winston Chardan Capital \$60M 12	10/14/22		CHN	Asia, Global		Lucosky Brookman	\$60M		<
	12/20/22		NY	General, Asia		EarlyBirdCapital	\$60M	12	<
	12/30/22			China			\$60M		<
10/04/22 Aquaron Acquisition NY Energy, Global Wilson Sonsini Chardan Captial \$50M 9 🗸	10/04/22	Aquaron Acquisition	NY	Energy, Global	Wilson Sonsini		\$50M	9	<
11/10/22 Plutonian Acquisition NY Metaverse, Global Wilson Sonsini EF Hutton \$50M 9	11/10/22			Metaverse, Global	Wilson Sonsini	EF Hutton	\$50M		<



SPAC Withdrawals

Twenty-nine SPACs **withdrew** or were declared **abandoned** by the SEC in Q4 bringing the year-to-date total to **183**. There are **44** SPACs who filed in 2021 but have yet to go public and could be at risk to withdraw or be declared abandoned in the coming months.



SPAC Liquidations

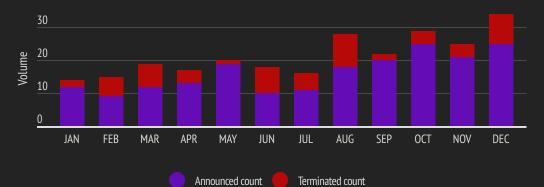
One hundred and nineteen SPACs liquidated in Q4; **eighteen** of which had raised \$500 million+ in their IPO. Year-to-date **142** SPACs have liquidated with a total of approximately **\$44 billion** in trust. **Sixty-five** percent were SPACs who made their public debut in 2021.





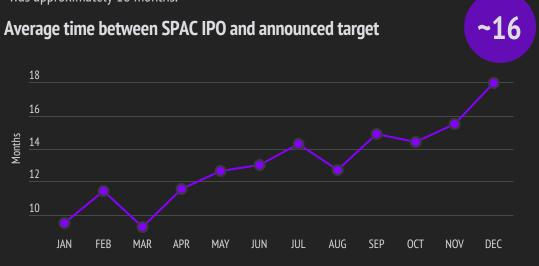
De-SPACs

Q4 had **71** SPACs **announce** their business combination; the **most active** quarter in 2022. This brings the total number of mergers announced for the year to **196 with 22 terminating and 35 completing before year end.**



Announced & Terminated Business Combinations

There are **over 150 SPACs** who have **announced** their target but have **yet to close** with 11 of them announcing their combination in 2021. Average time from SPAC IPO to announced target for Q4 was approximately 16 months.





Terminated SPAC Mergers

Seventeen business combinations terminated their agreement in Q4 including Intrinsic Medicine who pursued the traditional IPO route prior to announcing it would merge with Phoenix Biotech Acquisition. Surf Air terminated its agreement with Tuscan Holdings Corp II choosing to instead file for a Confidential Direct Listing.

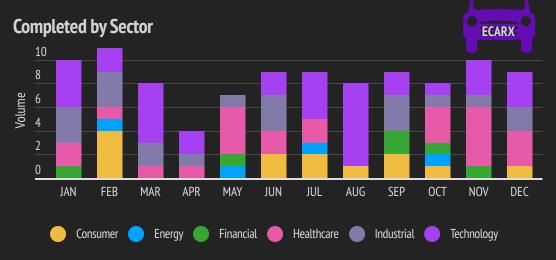
Q4 Terminations

Date	SPAC	Target	Liquidated
12/29/22	Dune Acquisition	TradeZero	
12/23/22	SPK Acquisition	Varian Bio	✓
12/22/22	Far Peak Acquisition	Bullish	
12/21/22	Iron Spark I	Hypebeast	✓
12/19/22	Aries I Acquisition Corp	Infinite Assets	
12/09/22	Americas Technology Acquisition	Rally Communities	✓
12/07/22	Phoenix Biotech Acquisition	Intrinsic Medicine	
12/05/22	Concord Acquisition Corp	Circle	✓
12/05/22	Gores Holdings VIII	Footprint	✓
11/22/22	DHC Acquisition	Glorifi	
11/16/22	Tuscan Holdings II	Surf Air	✓
11/15/22	Quantum FinTech Acquisition	Tradestation	
11/01/22	Future Health ESG	Excelera Health	
10/17/22	Benessere Capital Acquisition	ecombustible	✓
10/13/22	OceanTech Acquisitions I	Captura Biopharma	
10/11/22	G Squared Ascend I	Transfix	
10/06/22	Goldenstone Acquisition	Roxe	

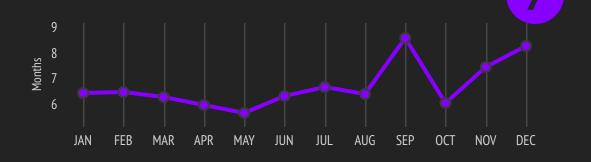


De-SPACs

Twenty-seven SPACs **completed** their business combination in Q4 with a total enterprise value of ~\$23 billion. This brings the year-to-date count to 102 companies making their public debut via a **SPAC merger with a total enterprise value of roughly \$185 billion.** The largest SPAC merger in Q4 was completed in December for **Cova Acquisition's** merger with **ECARX** at enterprise value of approximately \$3.5 billion. ECARX is currently trading @ \$7.61.



Average time between announced target and completed business combination





De-SPACs

Q4 Completed Business Combinations

Sector	Date	SPAC	Issuer	Location	New Ticker	Current Trading+
- CP	12/30/22	LightJump Acquisition	Moolec Science	LUX	MLEC	\$7.76
<u></u>	12/21/22	COVA Acquisition	ECARX	CHN	ECX	\$7.61
ŝ	12/19/22	Angel Pond Holdings	Maria DB	CA	POND	\$3.66
	12/16/22	Pacifico Acquisition	Carvelle	SPG	CACO	\$1.31
*	12/14/22	Primavera Capital Acquisition	Lanvin Group	CHN	LANV	\$6.80
с ^р	12/12/22	Larkspur Health Acquisition	Zyversa Therapeutics	FL	ZVSA	\$1.73
ŝ	12/22/22	Venus Acquisition	MicroAlgo	CHN	MLGO	\$1.27
ŝ	12/09/22	InterPrivate II Acquisition	Getaround	CA	GETR	\$0.64
÷	12/06/22	Lakeshore Acquisition I	ProSomnus	CA	OSA	\$5.80
₹ ¢ [®]	11/29/22	PropTech Investment II	Appreciate Holdings	MN	SFR	\$1.29
	11/22/22	ACE Convergence Acquisition	Tempo Automation	CA	тмро	\$0.80
ß	11/22/22	Frazier Lifesciences Acquisition	NewAmsterdam Pharma	FL	NAMS	\$12.00
<u>چې</u>	11/18/22	Tiga Acquisition	Grindr	CA	GRND	\$4.93
ß	11/17/22	8i Acquisition 2	EUDA Health	SGP	EUDA	\$1.51
	11/14/22	AGBA Acquisition LTD	TAG Holdings Limited	HKG	AGBA	\$1.69
r C	11/11/22	Vickers Vantage I	Scilex	PA	SCLX	\$5.94
	11/10/22	East Stone Acquisition	NWTN	CHN	NWTN	\$10.22
E F	11/01/22	Avista Public Acquisition II	OmniAB	CA	OABI	\$3.46
ф	11/01/22	Ignyte Acquisition	Peak Bio	CA	РКВО	\$4.26
-CD	10/31/22	Bull Horn Holdings	Coeptis Therapeutics	PA	COEP	\$2.00
ð	10/27/22	BOA Acquisition	Selina Hospitality	NY/UK	SLNA	\$2.75
	10/28/22	Provident Acquisition	Perfect Corp	NY	PERF	\$7.45
ß	10/28/22	LMF Acquisition Opportunities	SeaStar Medical	CO	ICU	\$3.76

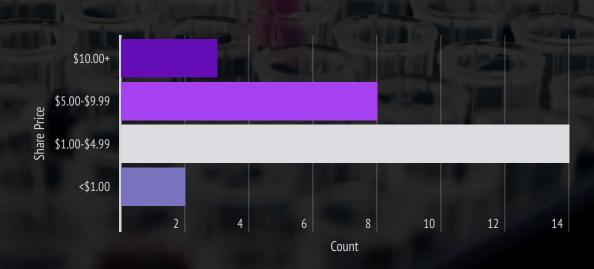


De-SPACs (con't) Q4 Completed Business Combinations

Sector	Date	SPAC	Issuer	Location	New Ticker	Current Trading+
cp	10/27/22	Mana Capital Acquisition	Cardio Diagnostics	IL	CDIO	\$1.16
٢	10/27/22	Endurance Acquisition	Satixfy Communications	ISR	SATX	\$6.81
Ŷ	10/24/22	Executive Network Partner	Granite Ridge Resources	TX	GRNT	\$8.81
ŝ	10/07/22	Chardan NexTech Acquisition 2	Dragonfly	NV	DFLI	\$12.43

+open trade date 1.4.23

Only **3** companies are currently trading above \$10 per share out of the 27 companies who made their public debut in Q4; the majority of companies trading under \$5 per share. **Dragonfly, New Amsterdam Pharma,** and **NWTN** are the few from Q4 trading above \$10.



Sources: SEC.gov, EDGAR®Online. Report includes US listed on the NYSE & Nasdaq including SPACs, Up-Lists, Best Efforts, Foreign issuers, Dual-Listings, Direct listings and REITs. *Values do not include over-allotment proceeds if exercised. YTD is through 12/31/22. All data and information provided in the IPO & Public Listing Report is obtained from third party sources and is for informational purposes only. DFIN makes no representations as to accuracy, completeness, currentness, suitability or validity of any information contained in the Report and will not be liable for any (a) errors, omissions or delays in this information or (b) losses, injuries or damages arising from its distribution or use. All information is provided on an as-is basis.



2022 Legal League Table

Top 25 by total count

Issuer/Target Counsel	Traditional IPOs>\$50M	SPAC IPO	De-SPAC SPAC Counsel	De-SPAC Target Counsel	Total Count
Loeb & Loeb	•	13	10	1	24
Kirkland & Ellis	-	2	14	5	21
Skadden Arps	2	2	5	8	17
Ellenoff Grossman	-	8	7	1	16
Latham & Watkins	1	1	3	10	15
Davis Polk	3	2	6	2	13
Cooley	3	•	1	7	11
White & Case	-	4	5	2	11
Weil Gotshal	1	1	5	3	10
Wilson Sonsini	1	2	-	7	10
Goodwin Procter	4	•	1	4	9
DLA Piper	•	-	3	6	9
Winston & Strawn	•	4	2	2	8
Nelson Mullins	•	5	1	-	6
Gibson Dunn	1	1	1	2	5
Paul Weiss	-	3	2	-	5
Greenberg Traurig	-	1	2	2	5
Paul Hastings	-	1	2	2	5
Becker & Poliakoff	•	2	3	•	5
Sidley Austin	•	2	1	1	4
Reed Smith	1	2	1	•	4
Vinson & Elkins	1	-	3	-	4
Orrick	-	1	1	2	4
King & Spalding	•	1	2	-	3
Wachtell Lipton	-		2	1	3



When it comes to end-to-end financial software solutions, leading companies across the globe choose one partner for an all-in-one platform with advanced, innovative tools. They choose DFIN.



Venue

Virtual Data Room

Get deals done at any stage of your business lifecycle - and keep business transactions intuitive, fast and secure - with Venue, the award-winning, Al-powered virtual data room.

Active Disclosure

Financial and SEC Reporting Tool

Regulatory reporting just got simpler with collaborative, cloud-based filings from ActiveDisclosure. A full set of **tools** for secure, fast and effective reporting - so your teams can move on to other tasks.



Data Protect Optimize data privacy and security, efficiently.

Purpose-built data security and privacy software. Significantly mitigate risk by automating the finding and securing of sensitive information. Our proprietary software can be used across a range of departments and job functions within your organization to help locate, secure, & control data.

	1
The same state of some	010040
	1.4
trajunet Aprenet	The second secon
	1
And the set of the distribution of the distrib	
MERIE producedni dagodi i do langangi kalan mentingi i da kenel na kalan meningkan atau kenel dagang sama kenel menjagan nganan dari Na da	

eBrevia

AI Contract Analytics

From due diligence to contract management and much more, identify key provisions and data points 30-90% faster, with fewer errors, when you automate the contract review process with industry-leading, Al-powered contract analytics.



Proxy

For Public Companies

Give your investors an enhanced experience. From proxy to design to virtual annual meetings - we have every angle covered.

